



NAMIBIA COVID-19 SITUATION REPORT NO. 204			
Outbreak Name	COVID-19 outbreak	Country affected	Namibia
Date & Time	08.10.2020 17h00	Investigation start Date	13 March 2020
Prepared by	Surveillance Team		

HIGHLIGHTS/SITUATION UPDATE (08/10/2020)

TOTAL Tested 106501 Confirmed 11829 Active 1924 Recovered 9778 Death 127

Tested 889
Confirmed 48
Active 1924
Recovered 19
Death 0

- A total of 11829 cases have been recorded in a population of approximately 2.5 Million people, making it about 0.5% of the population infected.
- More male cases 6421 (54.3%) were recorded compared to female cases 5408 (45.7%).
- Of the total confirmed cases, 469 (4.0%) Health Care Workers (HCWs) have tested positive for COVID-19 todate.
 - 305 (65.0%) State; 161 (34.3%) Private, 3 (0.6%) NGO
- ➤ Today (08/10/2020), 19 recoveries have been recorded from khomas region; the recovery rate now stands at 82.7%.
- ➤ All fourteen (14) regions have reported confirmed cases; Khomas and Erongo regions reported the highest with 5494 (46.4%) and 3881 (32.8%) respectively.
- Of the total fatalities, 99 (78.0%) are COVID-19 deaths while 28 (22.0%) are COVID-19 related deaths.
- There is an alarming increase in the number of COVID-19 positive cases in closed settings such as schools, police holding cells and prisons.

.. ...

Table 1: Distribution of confirmed COVID-19 cases by region, 08 October 2020

Region	Total No. of cases	Active cases	Recoveries	Deaths	Deaths in 24 hours	Cumulative deaths with co-morbidities	Health Care Workers
Erongo	3881	40	3803	38	0	35	66
Hardap	499	94	401	4	0	1	17
//Kharas	360	33	323	4	0	3	9
Kavango East	174	101	70	3	0	2	18
Kavango West	8	4	3	1	0	1	1
Khomas	5494	1330	4101	63	0	60	306
Kunene	14	0	14	0	0	0	0
Ohangwena	189	5	182	2	0	0	6
Omaheke	80	7	71	2	0	1	1
Omusati	50	0	49	1	0	0	5
Oshana	339	77	258	4	0	3	12
Oshikoto	331	177	154	0	0	0	4
Otjozondjupa	332	53	274	5	0	4	13
Zambezi	78	3	75	0	0	0	11
Total	11829	1924	9778	127	0	110	469

EPIDEMIOLOGICAL SITUATION IN NAMIBIA

Table 2: COVID-19 specimen recorded at the Laboratories as of 08 October 2020

VARIABLES	TOTAL
Total samples received by the Laboratory	106619
Total samples tested	100803
Total samples re-tested	5698
Total positive results	11829
Total negative results	88937
Total samples discarded	117
Invalid results	1
Total pending results	0
Indeterminant/Inconclusive	37
Suspected cases in 24 hours (excludes re-tests)	869

- To date, 106501 tests (including 5698 retests) have been conducted by NIP, Path-Care, NAMDEB, UNAM and Namib Poultry laboratories.
- Since the beginning of the outbreak, 27595 contacts of confirmed cases have been identified, 124 new contacts were identified within the last 24 hours from 11 regions.
- Cumulatively, 17 contacts have completed their monitoring period, while a total of 2817 (31.8%) contacts of confirmed cases have tested positive.
- Today, 8857 (88.0%) out of 10069 active contacts were monitored.

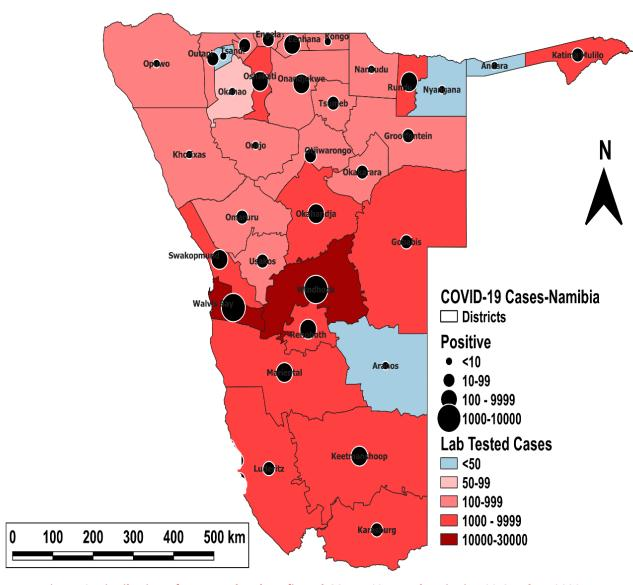


Figure 1: Distribution of suspected and confirmed COVID-19 cases by District, 08 October 2020

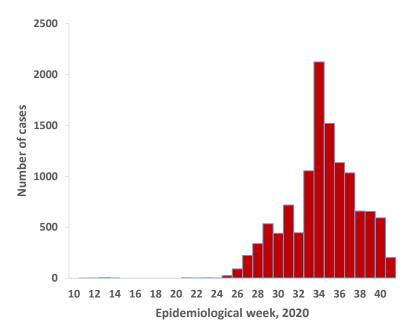


Figure 2: Epi-curve for confirmed COVID-19 cases,
As of 08 October 2020

- The 20-49 years age-brackets constitute 8470 (71.6%) of the confirmed cases, while a sizable proportion of the 50-59 age group is 1216 (10.8%).
- A total of 1313 (11.1%) of the confirmed cases are among the 5-19 years category.
- Among those aged 30-39 years, a significant proportion of males, 1800 (55.9%) are infected more than females 1418 (44.1%).
- The under 5 years make up 293 (2.5%) of the total cases.
- Aged 60 years and above constitute 537 (4.5%) of the confirmed cases.

- ▶ Up to 2123 (17.9%) of the total cases were recorded during week 34 (Figure 2).
- After a peak in epi-week 34, the country has seen a gradual reduction in the average number of confirmed cases from 303 to 85 in epi-week 40.
- Call center continues operation for 24 hours daily. Today, 1110 calls were answered including 160 alerts.

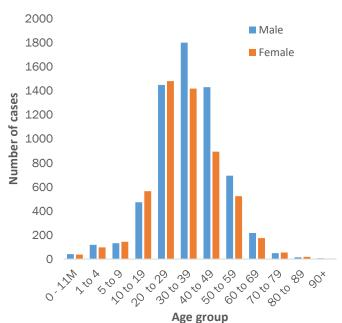


Figure 3: Age and Sex distribution of COVID-19 confirmed cases, As of 08 October 2020

Table 3: Number of people in mandatory quarantine facilities, 08 October 2020

Region	Newly quarantined 24 Hrs.	Cumulative number	Number discharged	Number in quarantine now	Truck Drivers quarantined in 24 Hrs.
Erongo	51	3587	3364	223	36
Hardap	2	749	720	29	0
Kavango	0	651	609	42	0
Khomas	11	2463	2372	91	0
//Kharas	0	2075	2021	54	0
Kunene	17	526	448	78	0
Ohangwena	7	521	512	9	0
Omaheke	0	1032	971	61	0
Omusati	0	304	302	2	0
Oshana	2	333	308	25	0
Oshikoto	25	1650	1298	352	0
Otjozondjupa	0	881	844	37	0
Zambezi	5	845	818	27	0
Total	120	15617	14587	1030	36

- Since March 2020, 15617 people have been placed into mandatory quarantine facilities around the country.
- A total of 1030
 people are currently
 in quarantine with
 120 new admissions
 in the past 24 hours.

PUBLIC HEALTH ACTION(S)

- > Training on Integrated Disease Surveillance Response (IDSR) is ongoing country-wide.
- > Training on Public Health Emergency Operation Centre and Incident Management System with WHO-AFRO is ongoing.
- Public awareness on COVID-19 prevention measures is ongoing.
- Response strategies for post State of Emergency are underway.
- > The government and developmental partners continue to prioritise continuation of essential health services

CHALLENGES

- Lack of isolation units and facilities in the country for special cases in closed settings such as police holding cells and prisons.
- Inadequate ICU facilities and ICU equipment at referral hospitals and high care units in the districts.

RECOMMENDATIONS

- Establish fully equipped isolation units and facilities for identified special cases throughout the country.
- Provision of fully equipped ICU facilities at referral hospitals and high care units in the districts.

Approved	
Incident Manager	Secretariat
08 October 2020	

For enquiries, please contact
Namibia Public Health Emergency Operations Centre;



PHEOC@mhss.gov.na



0800 100 100



0851 100 100